



### **KEY FEATURES**

- Class I Division 1, Explosion-proof luminaire designed for confined space and low clearance applications
- Copper-free, marine-grade aluminum housing with glass lens
- No arcing, sparking, or hazardous temperature components
- Tested to withstand more than 2,500 psi internal pressure
- Built-in junction box with 3/4" NPT entries on three sides
- Thermally managed for maximum longevity

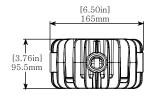


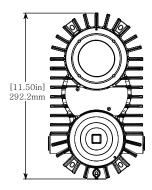
# **TECHNICAL SPECIFICATIONS / MAXIMUM RATINGS**

HOUSING	Copper Free Aluminium with Tempered Glass Lens			
MOUNTING	4x #10 Screws, Surface Mount See Page 2 for MOUNTING OPTIONS			
INPUT VOLTAGE	<b>AC</b> : 120-277VAC (50/60Hz)   <b>DC</b> : 22-28VDC			
RATED POWER	AC: 30W   DC: 35W			
CURRENT (TYP)	<b>AC</b> : 0.2A @ 120VAC   <b>DC</b> : 1.1A @ 24VDC			
CONNECTIONS	3x 3/4" NPT			
TEMPERATURE RANGE	-50°C to +58°C (Case ~20°C above ambient)			
CERTIFICATIONS	Certified to UL 1598 CSA C22.2 No. 250.0, UL 8750 CSA C22.2 No. 250.13, UL 844 CSA C22.2 No. 137; Class I, Division 1, Groups CD T5; Class II, Division 1, Groups EFG T4A; Class III, Division 1; Class I, Zone 1, Group IIB; Class II, Zone 20, Group IIIC			
INGRESS PROTECTION	IP66			
COLOUR TEMP RANGE	<b>50</b> : 5000K   Special Order: 2700-6500K			
CRI VALUE (MIN)	<b>50</b> : 70   Special Order: 70-90			
TOTAL LUMENS	1220 lm			
ESTIMATED SYSTEM LIFE	120,000 hrs			
WEIGHT	4.4 kg   9.8 lbs			

<sup>\*</sup> The ambient temperature during lifetime, lumen and chromaticity determination is  $25^{\circ}C \pm 1^{\circ}C$ .

### **DIMENSIONS**





### WARRANTY

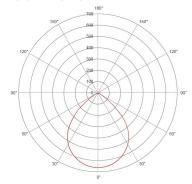
Five (5) year limited warranty to the original purchaser. The warranty covers defects in materials and workmanship under normal use and service.

For additional information see: https://nemalux.com/legal



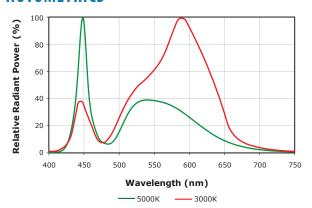


# **OPTIC OPTIONS**



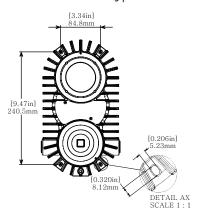
WF - Wide Beam (No Optics) Approximately 90°

## **PHOTOMETRICS**



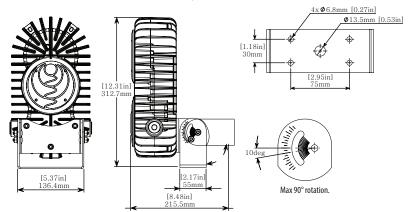
# **MOUNTING OPTIONS**

**SURFACE MOUNT**: 4.4 kg | 9.8 lbs



Mounting tabs sized for M5 or #10 fasteners.

# YOKE MOUNT (EXC-YM): 5.3 kg | 11.6 lbs (Optional Accessory)



Mounting holes sized for M6 or 1/4" fasteners.









# **ORDERING INFORMATION**

PROJECT NAME	TYPE
PROJECT LOCATION	
COMMENT	DATE
PREPARED BY	

# **MODEL SELECTOR**

Sample Number: EXC-50-WF-GY-HZ-AC

MODEL	COLOUR	OPTIC	FINISH	LOCATION	POWER
EXC -	-	WF -	GY -	HZ -	
EXC	30 - 3000K¹ 50 - 5000K  Custom: 27 - 2700K¹ 27H - 2700K, 90CRI¹ 30H - 3000K, 90CRI¹ 35 - 3500K¹ 35H - 3500K, 90CRI¹ 40 - 4000K¹ 40H - 4000K, 90CRI¹ 50H - 5000K, 90CRI¹ 57 - 5700K¹ 57H - 5700K, 80CRI¹ 65 - 6500K¹ 65H - 6500K, 80CRI¹	WF - Wide Frosted (No optics)	<b>GY</b> - Grey Custom finishes available. Please contact for details. <sup>1</sup>	<b>HZ</b> - Hazardous Location	<b>AC</b> - 120-277VAC <b>DC</b> - 22-28VDC

# **ACCESSORIES** (Order Separately)

Sample Number: EXC-YM

ACCESSORY

**EXC-YM** - Yoke Mount<sup>2</sup>

#### NOTES:

- 1. Minimum order quantities, additional costs and lead times may apply.
- 2. Yoke mount is stainless steel.